Product Series :	GSTF	Brand :	GOTREND
File Version :	GSTF-SEIRES-AE-V1R0	Editor :	Yinghui Guo
Established Date	2023.05.19	Description :	High Current Inductor
Latest Edit Date :	2023.05.19	Product Type :	☑ Standard ☐ Customize

Version Information:

SN	Date	Version Code	Modify Description	Editior	Check
01	2023.05.19	V1R0	New version update release	Yinghui Guo	接上代
					V->/_ (

Product Series :	GSTF	Brand :	GOTREND
File Version :	GSTF-SEIRES-AE-V1R0	Editor :	Yinghui Guo
Established Date	2023.05.19	Description :	High Current Inductor
Latest Edit Date :	2023.05.19	Product Type :	☑ Standard ☐ Customize

!\ REMINDERS

- Product information in this catalog is subject to change without notice, and is for reference only. Therefore, please contact GOTREND
 Technology to check for the latest information before practical application or usage of the products.
- ♦ This catalog contains only typical specifications, please contact GOTREND Technology for further details if you can not find special components or information you need in this catalogue. Please also approve our product specifications or transact the approval sheet for product specifications before ordering.
- ◆ This catalogue only applies to products purchased through GOTREND Technology or its official agencies. This catalogue does not apply to products that are purchased through other third parties.
- Please read Attention and CAUTION note (for storage, operating, rating, soldering, mounting and handling) in this catalog to ensure
 product proper usage.
- GOTREND Technology is not responsible for issues that occur related to the intellectual property rights or other rights of our company or a third party when you use a product listed in this catalog. GOTREND Technology do not grant license of these rights.
- Information and data provided in the brochure can and do vary in different applications, and actual performance may vary over time.
- "Delivery Specification" illustrating precautions for the specifications and safety of each product listed in this catalog is available and we strongly recommend to provide these delivery specifications with customers that use these products.
- ◆ For exporting of product in this catalog, please take note it may be a restricted item according to the "Foreign Exchange and Foreign Trade Control Law". In such cases, it is necessary to acquire export permission in accordance to this law.
- Any reproduction or extraction of the contents in this catalog is prohibited without prior permission from GOTREND Technology.
- Products listed in this catalog are intended for general electronic device usage under normal operation and use condition including telecommunication equipment, home appliances, sports equipment AV equipment, industrial machine, office equipment etc. Please take note that our products are not designed, intended or authorized for use in below mentioned applications unless explicitly agreed in writing between the parties to avoid product failure that could result in situation where personal injury or death could occur.
 - (1) Aerospace/Aviation equipment
 - (2) Atomic energy-related equipment
 - (3) Disaster prevention/crime prevention equipment
 - (4) Electric heating apparatus, burning equipment
 - (5) Medical equipment
 - (6) Military equipment
 - (7) Power-generation control equipment
 - (8) Public information-processing equipment
 - (9) Safety equipment
 - (10) Seabed equipment
 - (11) Transportation control equipment
 - (12) Transportation equipment (cars, electric trains, ships, etc.)
 - (13) Other applications that are not considered general-purpose applications
- Our manufacturing sites fully compliance with requirement regarding the quality management system in the automotive industry under the IATF 16949 standard. GOTREND Technology respect individual agreements with reference to customer requirements and customer specific requirements (CSR). We will like to emphasize that only requirements mutually agreed upon will in implemented in our Quality Management System taking into consideration that IATF 16949 may appear to support the acceptance of unilateral requirements. We will only legally bind to this individually agreed upon agreement under the IATF 16949 standard.
- The product itself is a powder metallurgy product, so the structure is relatively fragile, and it should not be used for products that are easy to fall. In addition, when this product is assembled, it should avoid collision with the tool or mechanism shell.



♦ It is not recommended to use hot air gun for disassembling of this product. When using of hot air gun to repair other parts, please also take note that long time or high temperature exposure of this product will also damage the inductance device. If you need to use the hot air gun to disassemble the product, it is recommended to adjust the hot air gun temperature to 380 deg.C±5 deg.C. The blower head of the hot air gun should be perpendicular and at least 1cm away from the product. After heating the product to the tin material melting point, use tweezers to remove the product from the PCB.



ge: 2 / 8 Email: service@gotrend.com.tw

Product Series :	GSTF	Brand :	GOTREND
File Version :	GSTF-SEIRES-AE-V1R0	Editor :	Yinghui Guo
Established Date	2023.05.19	Description :	High Current Inductor
Latest Edit Date :	2023.05.19	Product Type :	☑ Standard ☐ Customize

Features & Application:

- * Good in EMI effect and various custom design
- * Low DCR and high current ratings.
- * Mininmize electromagnetic interference
- * To help you go pass the CE/FCC standard.
- * MainBoard / NB / IPC / Server / VRM moudle...etc.



(Picture for reference only)

Part No. Example:

PN	:	GSTF	2814	Р	[]	-	220	K	-	ΑE
ID	:	1	2	3	4		5	6		7

1 : GOTREND Series : GSTF

Type Size Code: 2814 = 28.0 x 14.3 mm
 Pb free Code: P = Pb free < 1000 ppm

4 : Electrical Code : [L] = High Current , [L] = Low DCR

5 : Inductance Value : [220] = 22.0 uH

6 : Tolerance : [K] = +/-10%

7 : [AE]: Reliability comply with AEC-Q200 standard type.

Basic Information :

Made in	China
Pin Foot	SMD
Shielding	NO
J-STD-020	MSL Level 1
RoHS	Compliant
REACH	Compliant
Halogen	Free
Automotive	AEC Q200



Operating & Storage Condition:

* Operating Temp $-40 \sim +125$ °C (Including self - temperature rise) * Storage Temp $1. -10 \sim +45$ °C , $50 \sim 60\%$ RH (Product with taping)

2. $-40 \sim +125$ °C (On board)

* Storage Life Time 6 Month (Less than 40 °C and 60% RH)

Attention & Caution:

* Keep out of Splashing water or salt water

* Avoid Toxic Gas (Hydrogen sulfide, Sulfurous acid, Chlorine, Ammonia)
Vibrations or shocks which exceed the specified condition

1

Dew condense

Layout near the edge of PCB

Over flexure after SMT mounting & PCBA

- * Pin foot or SMD pad solderablility: Pb free type is best within 6 months after delivery
- * Humidity sensitive, IPC/JEDEC J-STD-020 MSL if over Level 1, recommend bake 30mins@150 degree before PCBA
- * Caution for human life relative applications : PLS contact & consult with GOTREND team in design stage.

Test Condition:

* Equipment HP4284A , HP42841A - L , Q , DCR , IDC

HP8753D Network analyzer - SRF

* Standard Atmosphere Conditions:

Ambient Temperature 20 \pm 15 °C Humidity RH 65 \pm 20%

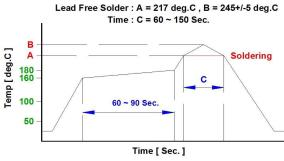
* If there may be any doubt on the test result ,

Measurement shall be made within the following limits:

Ambient Temperature 25 ± 5 °C

Humidity RH 75 ± 10%

Recommend IR Reflow Curve:





Notice : Iron Soldering , Solder < 30 Watt , Direct touch the terminal x 3 Sec. Max. @ 350 deg.C

Page: 3 / 8 Email: service@gotrend.com.tw

Product Series :	GSTF	Brand :	GOTREND
File Version :	GSTF-SEIRES-AE-V1R0	Editor :	Yinghui Guo
Established Date	2023.05.19	Description :	High Current Inductor
Latest Edit Date :	2023.05.19	Product Type :	☑ Standard ☐ Customize

GSTF2814PH-SERIES-AE

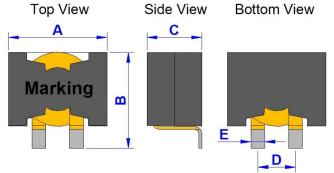
Dimension [mm]:

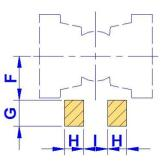
The Turns & Shapes are just for reference Real Specs are follow sample approve.



PCB Layout Ref. [mm]:

Schematic:







Part No.	A (Max.)	B (Max.)	C (Max.)	D (±0.5)	E (±0.5)	F (Ref.)
GSTF2814PH	28.0	28.0	14.3	10.1	4.0	11.56
	G (Ref.)	H (Ref.)	I (Ref.)			
	5.59	5.33	4.84			

Electrical Characteristics:

Part No.	Inductance (uH) (+/-10%)	DCR (m Ohm) (Max.)	Isat 1 (A) (Typ.)	Isat 2 (A) (Typ.)	Isat 3 (A) (Typ.)	Irms 1 (A) (Typ.)	Irms 2 (A) (Typ.)	SRF (MHz) (Typ.)
GSTF2814PH-2R2K-AE	2.2	2.01	100.0	>100	>100	20.0	30.0	40.0
GSTF2814PH-3R3K-AE	3.3	2.01	62.0	66.9	68.4	20.0	30.0	30.0
GSTF2814PH-4R7K-AE	4.7	2.01	42.0	48.0	50.1	20.0	30.0	25.0
GSTF2814PH-6R8K-AE	6.8	2.01	30.0	34.5	36.2	20.0	30.0	20.0
GSTF2814PH-100K-AE	10.0	2.01	18.0	21.5	23.4	20.0	30.0	15.0
GSTF2814PH-150K-AE	15.0	2.01	11.5	14.0	15.2	20.0	30.0	12.0
GSTF2814PH-220K-AE	22.0	2.01	7.0	8.6	9.6	20.0	30.0	10.0
GSTF2814PH-330K-AE	33.0	2.01	4.0	5.1	5.9	20.0	30.0	8.0

^{*} Test Condition : @500KHz , 0.1Vrms , 25deg.C Ambient

Page: 4 / 8 Email: service@gotrend.com.tw

^{*} Isat 1 : DC current (A) that will cause L0 to drop approximately 10%

Isat 2 : DC current (A) that will cause L0 to drop approximately 20%

Isat 3 : DC current (A) that will cause L0 to drop approximately 30%

^{&#}x27;Irms 1 : Rated Current Loading when temperature rise approximately 20deg.C

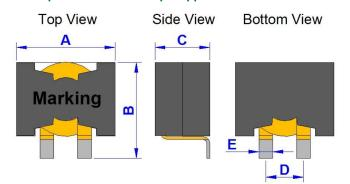
^{&#}x27;Irms 2 : Rated Current Loading when temperature rise approximately 40deg.C

Product Series :	GSTF	Brand :	GOTREND
File Version :	GSTF-SEIRES-AE-V1R0	Editor :	Yinghui Guo
Established Date	2023.05.19	Description :	High Current Inductor
Latest Edit Date :	2023.05.19	Product Type :	☑ Standard □ Customize

GSTF2818PL-SERIES-AE

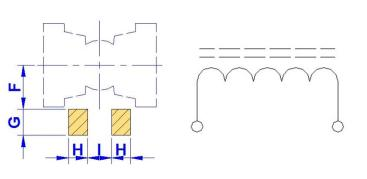
Dimension [mm] :

The Turns & Shapes are just for reference Real Specs are follow sample approve.



PCB Layout Ref. [mm]:

Schematic:



Part No.	A (Max.)	B (Max.)	C (Max.)	D (±0.5)	E (±0.5)	F (Ref.)
GSTF2818PL	28.0	28.0	28.0	10.4	3.8	11.56
	G (Ref.)	H (Ref.)	I (Ref.)			
	5.59	5.33	5.0			

Electrical Characteristics:

Part No.	Inductance (uH) (+/-10%)	DCR (m Ohm) (Max.)	Isat 1 (A) (Typ.)	Isat 2 (A) (Typ.)	Isat 3 (A) (Typ.)	Irms 1 (A) (Typ.)	Irms 2 (A) (Typ.)	SRF (MHz) (Typ.)
GSTF2818PL-3R3K-AE	3.3	2.86	91.0	92.5	93.6	20.0	28.0	40.0
GSTF2818PL-4R7K-AE	4.7	2.86	59.0	61.2	62.4	20.0	28.0	30.0
GSTF2818PL-6R8K-AE	6.8	2.86	42.0	45.0	45.9	20.0	28.0	25.0
GSTF2818PL-100K-AE	10.0	2.86	28.0	31.2	32.1	20.0	28.0	20.0
GSTF2818PL-150K-AE	15.0	2.86	18.0	21.2	21.9	20.0	28.0	16.0
GSTF2818PL-220K-AE	22.0	2.86	12.0	14.0	15.0	20.0	28.0	15.0
GSTF2818PL-330K-AE	33.0	2.86	7.0	8.7	9.6	20.0	28.0	10.0

^{*} Test Condition: @500KHz, 0.1Vrms, 25deg.C Ambient

Page: 5 / 8 Email: service@gotrend.com.tw

^{*} Isat 1 : DC current (A) that will cause L0 to drop approximately 10%

^{&#}x27; Isat 2 : DC current (A) that will cause L0 to drop approximately 20%

s Isat 3 : DC current (A) that will cause L0 to drop approximately 30%

^{*} Irms 1 : Rated Current Loading when temperature rise approximately 20deg.C

^{*} Irms 2 : Rated Current Loading when temperature rise approximately 40deg.C

Product Series :	GSTF	Brand :	GOTREND
File Version :	GSTF-SEIRES-AE-V1R0	Editor :	Yinghui Guo
Established Date	2023.05.19	Description :	High Current Inductor
Latest Edit Date :	2023.05.19	Product Type :	☑ Standard ☐ Customize

Care note:

Care note for Use:

(1) Storage Condition:

Temperature 25 to 35 °C, Humidity 45 to 60% RH

(2) Use Temperature:

- a. Minimum Temperature: -40 °C Ambient temperature of this product.
- b. Maximum Temperature: +125 °C The value of temperature including ambient and temperature rise of this product.
- c. Reliability test temperature range from -40 ~ +125 °C
- d. However, this is not meant as temperature grade guarantee for UL.

(3) Model:

When this product was used in a similar or as new product to the original one, sometimes it might be unable to satisfy the specifications due to difference in condition of usage.

(4) Drop:

If this product suffered mechanical stress such as drop, characteristics may become poor (due to damage on coil / bobbin / ferrite ... etc.)

Never use such stressed product.

Care note for Safety:

(1) Provision to Abnormal Condition:

This product itself does not have any protective function in abnormal condition such as overload, short-circuit and open-circuit conditions, etc.

Therefore, it shall be confirmed from the end product that there is no risk of smoking, fire, dielectric withstand voltage insulation resistance, etc. in abnormal conditions to provide protective devices and /or protection circuit in the end product.

(2) Temperature Rise:

Temperature rise on this product depends on the installation condition on end products.

It shall be confirmed on the actual end product that temperature rise of this product is within the specified temperature class limit.

(3) Dielectric Strength:

Dielectric withstanding test with higher voltage than specific value will damage insulating material and shorten its life.

(4) Water:

This product must not be used in wet condition resulted from water, coffee or any liquid contact because insulation strength becomes very low under such condition.

(5) Potting:

If this product is potted in some compound, coating material of magnet wire might be occasionally damaged. Please ask us if you intend to pot this product.

(6) Detergent:

Please consult our company immediately once under such circumstances because product reliability confirmation etc. is needed when this product come in contact with these chemicals.

Product Series :	GSTF	Brand :	GOTREND
File Version :	GSTF-SEIRES-AE-V1R0	Editor :	Yinghui Guo
Established Date	2023.05.19	Description :	High Current Inductor
Latest Edit Date :	2023.05.19	Product Type :	☑ Standard □ Customize

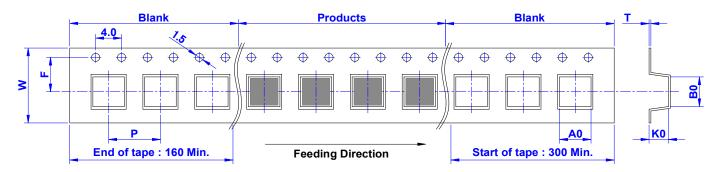
Reliability:

No	Item	Test Conditions	Specification
1	External Visual	Inspect device construction and workmanship.	There is no change for appearance (electrode
	MIL-STD-883	Electrical test not required.	did not fall off , loose , no breakage , ferrite core
	Method 2009		did not break , damage)
2	Physical Dimension	Verify physical dimensions to the device	For Spec.
	JESD22	specification.	
	Method JB-100		
3	Thermal Shock	Temperature : -40±2 °C ~ +125±2 °C	There is no change for appearance (electrode
	MIL-STD-202	Max transfer time : 20 s.	did not fall off , loose , no breakage , ferrite core
	Method 107	Dwell time : 15 minutes. Air - Air	did not break , damage)
			Inductor value / resistance change rate ±10%.
4	Humidity Resistance	Humidity: 85% RH	There is no change for appearance (electrode
	MIL-STD-202	Temperature : 85 °C	did not fall off , loose , no breakage , ferrite core
	Method 103	Test time : 1000 Hours	did not break , damage)
			Inductor value / resistance change rate ±10%.
5	High Temperature	Temperature : 125±2 °C	There is no change for appearance (electrode
	MIL-STD-202	Test time : 1000 Hours	did not fall off , loose , no breakage , ferrite core
	Method 108		did not break , damage)
			Inductor value / resistance change rate ±10%.
6	Temperature and	Temperature : -40 °C ~ +125 °C	There is no change for appearance (electrode
	Humidity Cycle	Cycles: 1000	did not fall off , loose , no breakage , ferrite core
	JESD22		did not break , damage)
	Method JA-104		Inductor value / resistance change rate ±10%.
7	Operational Life	Temperature : 125 °C	No short circuit , open circuit.
	MIL-PRF-27	Load : Allowed DC current	
		Test time: 1000 Hours	
8	Vibration	5 g's for 20 minutes , 12 cycles each of 3	No bad phenomenon.
	MIL-STD-202	orientations.	
	Method 204	Test from 10Hz ~ 2000Hz	
9	Mechanical Shock	Figure 1 of Method 213 SMD : Condition C.	No bad phenomenon.
	MIL-STD-202		
	Method 213		
10	Resistance to	Condition B No pre-heat of samples.	Tin solder have to cover over 90% area.
	Soldering Head	Temperature 250 up / 5 s.	
	MIL-STD-202	Temperature 183 up / 90 ~ 120 s.	
	Method 210		
11	Solderability	a. Method B , 4 Hours @ 155 °C dry heat	No change and transform form the appearance.
	J-STD-002	@ 235 °C	
		b. Method B @ 215 °C category 3	
		c. Method D @ 260 °C category 3	

Product Series :	GSTF	Brand :	GOTREND
File Version :	GSTF-SEIRES-AE-V1R0	Editor :	Yinghui Guo
Established Date	2023.05.19	Description :	High Current Inductor
Latest Edit Date :	2023.05.19	Product Type:	☑ Standard ☐ Customize

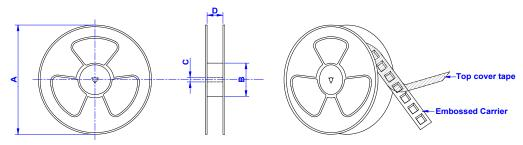
Packaging Information:

Tape Dimension (mm):



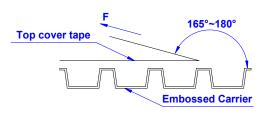
SIZE/mm	W	Р	A0	В0	K0	Т	F
2814PH	44	32	28.5	28.5	14.8	0.5	20.2
2818PL	44	32	28.5	28.5	18.5	0.5	20.2

Reel Dimension (mm):



SIZE/mm	Reel Size	А	В	С	D	QTY / Reel
2814PH	13" x 44 mm	330	100	13	44.5	60 PCS
2818PL	13" x 44 mm	330	100	13	44.5	50 PCS

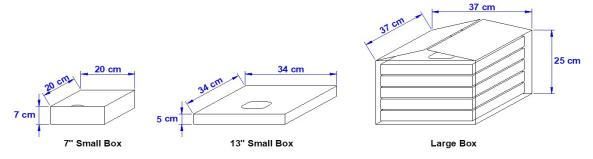
Tearing Off Force :



The force for tearing off cover tape is 10 to 130 grams in the arrow direction under the following conditions (referenced ANSI / EIA - 481 - D - 2008 of 4.11stadnard).

Room Temp.	Room Humidity (%)	Room Atm.	Tearing Speed
(deg.C)		(hPa)	(mm / min)
5 ~ 35	45 ~ 85	860 ~ 1060	300

Box Package:



SIZE/mm	Reels in Small Box	Small Box in Large Box
2814PH	1	5
2818PL	1	5